

NBN Co Third Quarter Results FY2019

31 March 2019



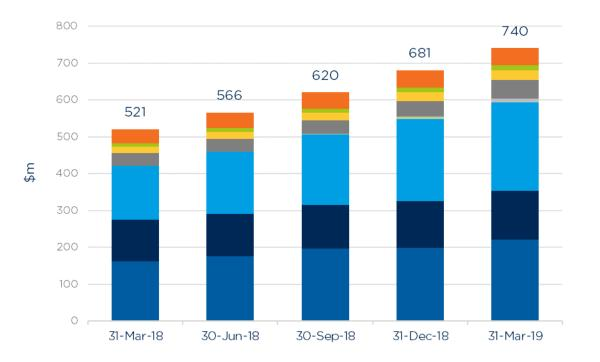
This document is provided for information purposes only. The contents, including any views expressed by NBN Co are indicative only and subject to change. This document is subject to the information classification set out on each page. If no information classification has been included, this document must be treated as 'nbn-Confidential: Commercial' and must not be disclosed other than with the consent of NBN Co. The recipient (including third parties) must make and rely on their own inquiries as to the currency, accuracy and completeness of the information contained herein and must not use this document other than with the consent of NBN Co.

© 2019 nbn co ltd. nbn, business nbn and nbn logos are trade marks of nbn co ltd | ABN 86 136 533 741


### Headline results – Q3 FY2019

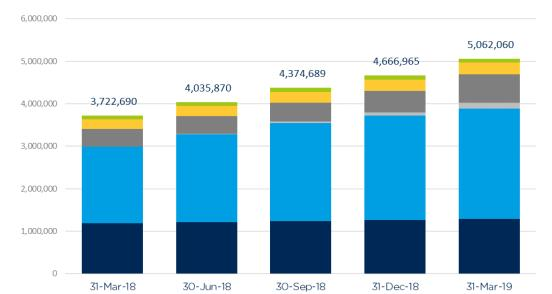


#### **Total revenue**

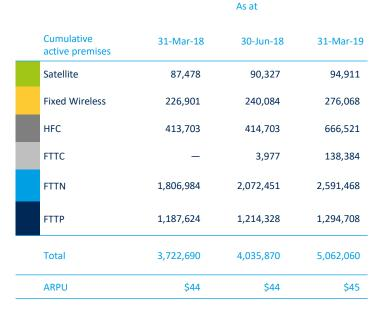


	9 months to		
 \$m	31-Mar-18	31-Mar-19	
Other	117	139	
Satellite	21	36	
Fixed Wireless	51	69	
HFC	85	130	
FTTC	-	18	
FTTN	368	656	
FTTP	329	377	
CVC/NNI	441	616	
Total	1,412	2,041	



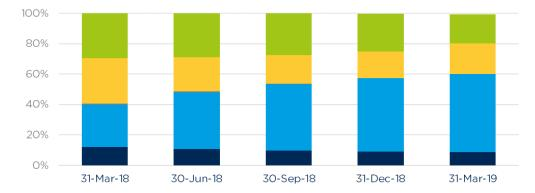


## **Active premises**

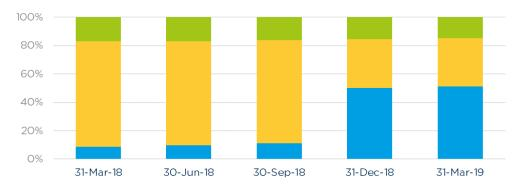


## Wholesale speed tiers

Fixed-line wholesale speed tiers



#### Fixed Wireless wholesale speed tiers



31-Mar-19	30-Jun-18	31-Mar-18	Acat			
31-IVId1-15	30-Juli-18	31-17101-18	As at			
Fixed-line speed tiers (Mbps)						
19%	29%	29%	12/1			
20%	22%	30%	25/5			
1%	1%	1%	25/10			
51%	37%	28%	50/20			
9%	11%	12%	100/40			
100%	100%	100%	Total			
	d tiers (Mbps)	Fixed Wireless speed				
15%	17%	17%	12/1			
34%	74%	75%	25/5			
51%	9%	8%	50/20			
100%	100%	100%	Total			

Sky Muster™ Satellite Service speed tiers (Mbps)						
12/1	33%	32%	31%			
25/5	67%	68%	69%			
Total	100%	100%	100%			
Total <b>nbn</b> ™ network speed tiers (Mbps)						
Below 50/20	63%	55%	42%			
50/20 or above	37%	45%	58%			

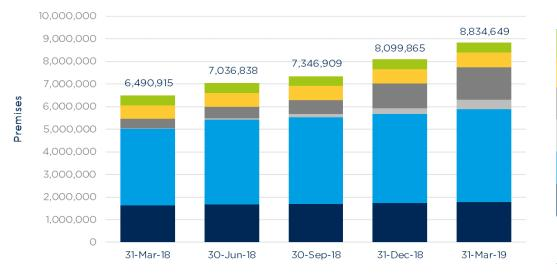
100%

Total

100%

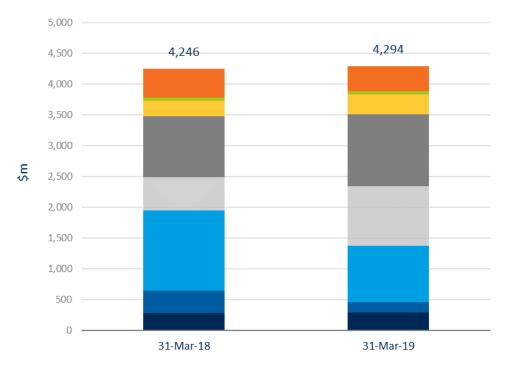
100%

#### **Premises ready to connect**



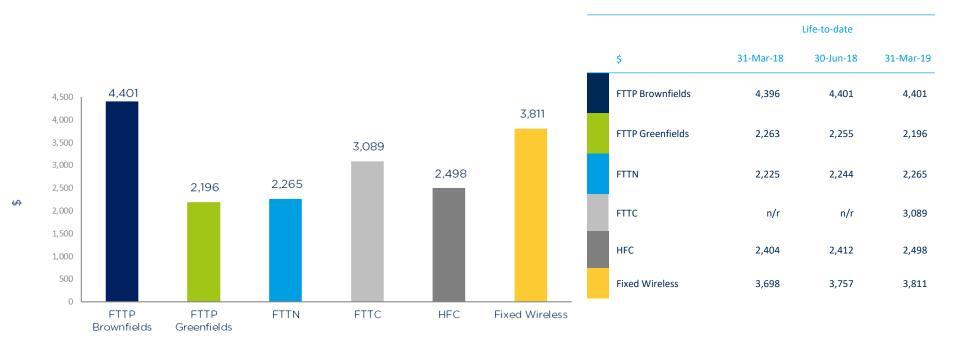
As at				
Cumulative premises ready to connect	31-Mar-18	30-Jun-18	31-Mar-19	
Satellite	427,871	430,449	440,257	
Fixed Wireless	586,978	609,913	643,574	
HFC	443,681	498,333	1,444,826	
FTTC	1,047	75,387	426,212	
FTTN	3,406,829	3,753,616	4,105,175	
FTTP	1,624,509	1,669,140	1,774,605	
Total	6,490,915	7,036,838	8,834,649	

## **Capital expenditure**



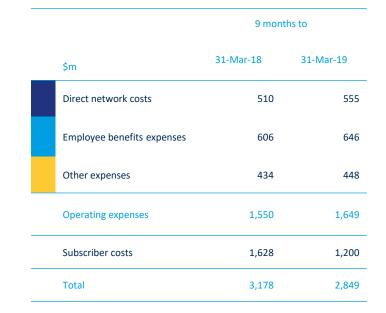
	9 months to		
\$m	31-Mar-18	31-Mar-19	
Common Capex	469	410	
Satellite	54	56	
Fixed Wireless	243	316	
HFC	995	1,170	
FTTC	533	964	
FTTN	1,308	914	
Transit	365	175	
FTTP	279	289	
Total	4,246	4,294	

#### **Cost per Premises**



## **Operating expenses**





# **Financial summary**

	For the 3 months ended		For the 9 months ended			
\$m	31-Mar-18	31-Mar-19	Movement (%)	31-Mar-18	31-Mar-19	Movement (%)
Total revenue	521	740	42%	1,412	2,041	45%
Operating expenses	(528)	(561)	6%	(1,550)	(1,649)	6%
EBITDA before subscriber costs	(7)	179	n/m	(138)	392	n/m
Subscriber costs	(382)	(510)	34%	(1,628)	(1,200)	(26%)
EBITDA	(389)	(331)	15%	(1,766)	(808)	54%
Depreciation and amortisation expense	(553)	(670)	21%	(1,581)	(1,910)	21%
Other income	5	6	24%	13	17	32%
EBIT	(937)	(995)	(6%)	(3,334)	(2,701)	19%

		As at	
\$m	30-Jun-18	31-Mar-19	Movement (%)
Total assets	28,203	31,549	12%
Contributed equity	29,500	29,500	0%
Borrowings	5,531	10,824	96%

n/m: not meaningful

This presentation contains some information extracted from the unaudited Consolidated Financial Report of NBN Co Limited (NBN Co) for the period ended 31 March 2019. The unaudited Consolidated Financial Report consists of the unaudited Statement of profit or loss and other comprehensive income, unaudited Statement of financial Report of NBN Co limited (NBN Co) for the period ended 31 March 2019. The unaudited Consolidated Financial Report consists of the unaudited Statement of profit or loss and accurate and complete information in this presentation, no representation or warranty is made as to the accuracy or completeness or reliability of that information.

All amounts are in Australian Dollars unless otherwise stated.

This presentation may contain forward looking statements that are based on NBN Co's best considered professional assessment of present economic and operating conditions, present Australian Government policy and a number of assumptions regarding future events and actions which, at the date of this presentation, are expected to take place. Such forward looking statements are not guarantees of future performance and involve known and unknown risks, uncertainties, assumptions and other important factors, many of which are beyond NBN Co's control.

While such forward looking statements are based on NBN Co's best considered professional assessment, NBN Co's officers do not give any assurance to any third party that the results, performance or achievements expressed or implied by such forward looking statements will actually occur and such statements should not be relied on or considered to be a representation of what will happen by any third party.

Other than as required by NBN Co's reporting obligations to the Commonwealth, NBN Co and its officers have no obligation to update these forward looking statements based on circumstances, developments or events occurring after the date of this presentation.



This document is provided for information purposes only. The contents, including any views expressed by NBN Co are indicative only and subject to change. This document is subject to the information classification set out on each page. If no information classification has been included, this document must be treated as 'nbn-Confidential: Commercial' and must not be disclosed other than with the consent of NBN Co. The recipient (including third parties) must make and rely on their own inquiries as to the currency, accuracy and completeness of the information contained herein and must not use this document ther than with the consent of NBN Co.

© 2019 nbn co ltd. nbn, business nbn and nbn logos are trade marks of nbn co ltd | ABN 86 136 533 741