First Quarter Results 2018 Stephen Rue

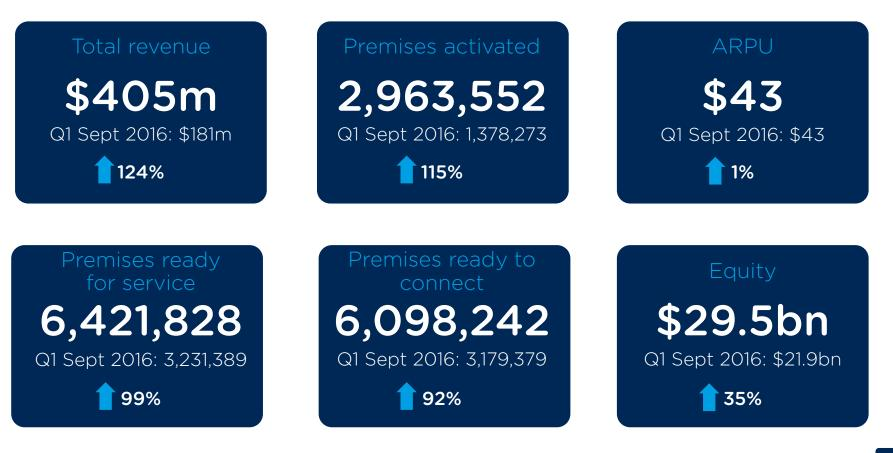
Chief Financial Officer

Tuesday 14 November 2017

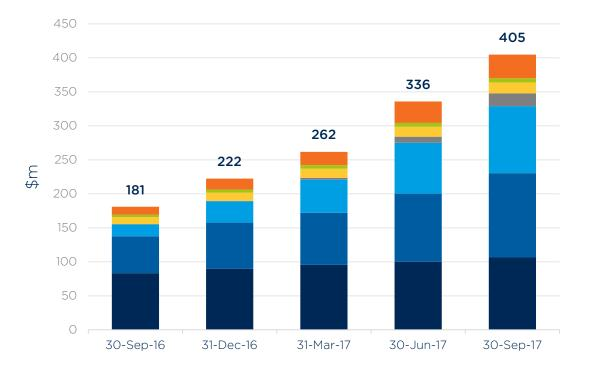
This document is provided for information purposes only. The contents, including any views expressed by nbn are indicative only and subject to change. This document is subject to the information classification set out on each page. If no information classification has been included, this document must be treated as 'nbn-Confidential: Commercial' and must not be disclosed other than with the consent of nbn co. The recipient (including third parties) must make and rely on their own inquiries as to the currency, accuracy and completeness of the information contained herein and must not use this document other than with the consent of nbn co.

© 2017 nbn co ltd. 'nbn', 'bring it on', 'Sky Muster', 'gen nbn' and the Aurora device are trade marks of nbn co ltd | ABN 86 136 533 741.

Headline results

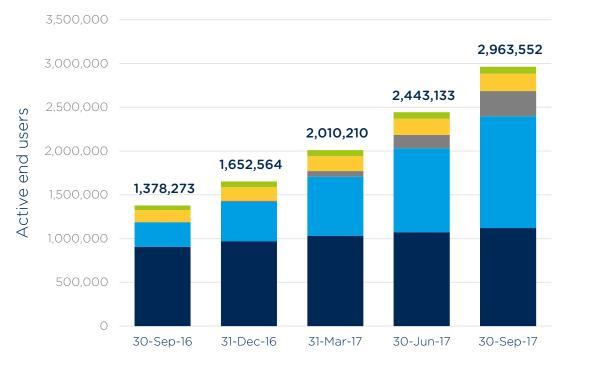


Total revenue by quarter



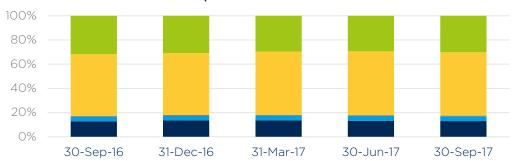
	3 months to	
 \$m	30-Sep-16	30-Sep-17
Other	12	35
Satellite	3	6
Fixed Wireless	11	16
HFC	-	19
FTTN	18	99
CVC/NNI	54	124
FTTP	83	106
Total	181	405

Cumulative active end users by quarter



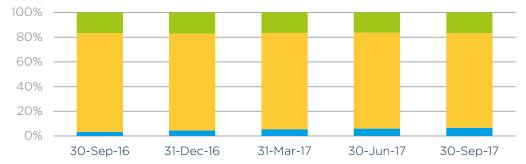
Cumulative	As at			
active end users	30-Sep-16	30-Jun-17	30-Sep-17	
Satellite	52,943	74,931	79,412	
Fixed Wireless	137,041	184,678	200,008	
HFC	3,939	152,786	288,846	
FTTN	278,075	957,919	1,274,996	
FTTP	906,275	1,072,819	1,120,290	
Total	1,378,273	2,443,133	2,963,552	
ARPU	\$43	\$43	\$43	

Wholesale speed tier mix by quarter



Fixed Line wholesale speed tier mix

Fixed Wireless wholesale speed tier mix

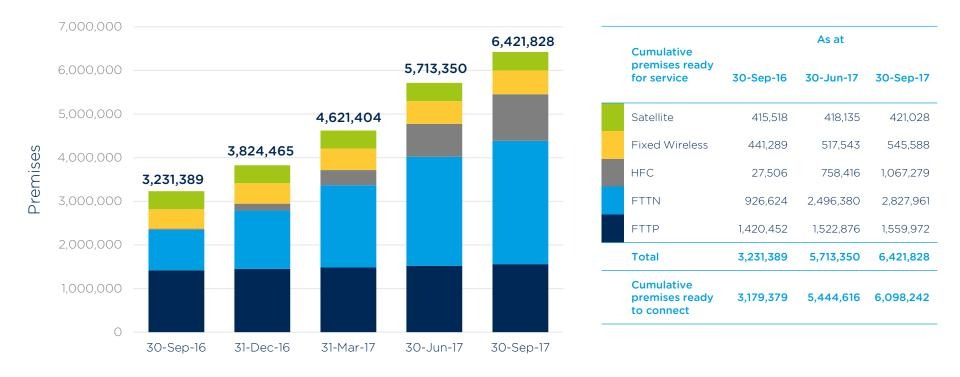


	As at		
	30-Sep-16	30-Jun-17	30-Sep-17
Fix	ed Line speed	tier mix (MI	ops)
12/1	31%	29%	30%
25/5	51%	53%	52%
25/10	1%	1%	1%
50/20	4%	4%	4%
100/40	13%	13%	13%
Total	100%	100%	100%

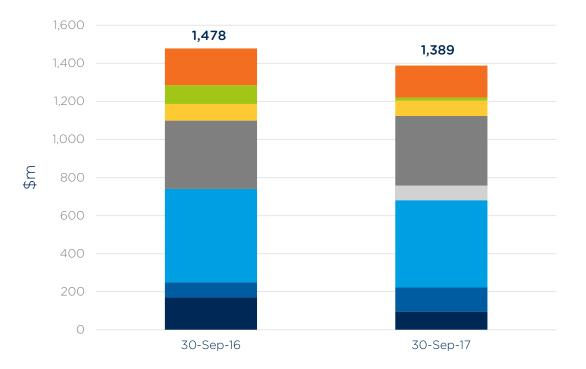
Fixed Wireless speed tier mix (Mbps)					
	12/1	17%	16%	17%	
	25/5	80%	78%	76%	
	50/20	3%	6%	7%	
	Total	100%	100%	100%	

Sky Muster TM Satellite Service speed tier mix (Mbps)				
12/1	29%	34%	34%	
25/5	71%	66%	66%	
Total	100%	100%	100%	

Premises ready for service and ready to connect

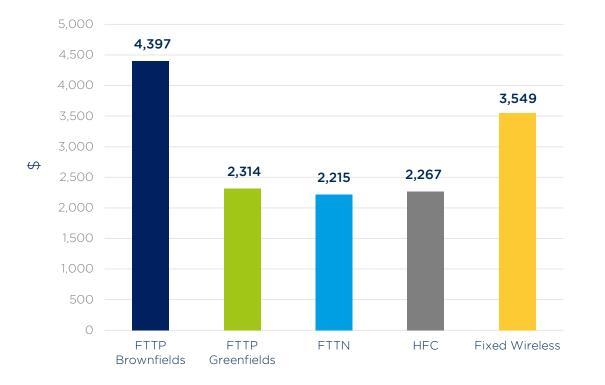


Capital expenditure



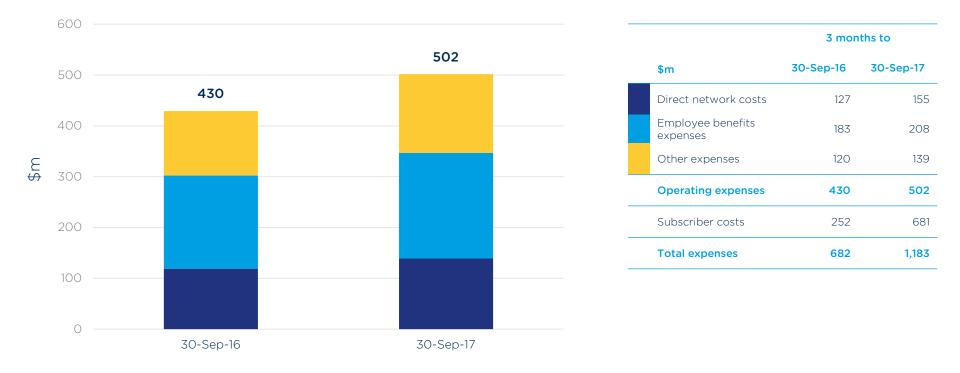
	3 months to	
\$m	30-Sep-16	30-Sep-17
Common Capex	193	169
Satellite	99	17
Fixed Wireless	87	80
HFC	359	365
FTTC	-	78
FTTN	490	458
Transit	81	127
FTTP	169	95
Total	1,478	1,389

Cost per premises



	Life-to-date		
\$	30-Jun-17	30-Sep-17	
FTTP Brownfields	4,403	4,397	
FTTP Greenfields	2,393	2,314	
FTTN	2,174	2,215	
HFC	2,258	2,267	
Fixed Wireless	3,569	3,549	

Operating expenses



Financial summary

	For the 3 months ended		
\$m	30-Sep-16	30-Sep-17	Change (%)
Total revenue	181	405	124%
Operating expenses	(430)	(502)	17%
EBITDA before subscriber costs	(249)	(97)	(61%)
Subscriber costs	(252)	(681)	170%
EBITDA	(501)	(778)	55%
Depreciation and amortisation expense	(321)	(486)	51%
Other income	4	4	0%
EBIT	(818)	(1,260)	54%

	As at			
\$m	30-Sep-16	30-Sep-17	Change (%)	
Total assets	19,672	25,451	29%	
Contributed equity	21,915	29,500	35%	

Questions?



This presentation includes information from the Financial Statements of nbn co limited (**nbn**) for the period ended 30 September 2017. The Financial Statements consist of the unaudited statement of profit or loss and other comprehensive income, unaudited statement of financial position, unaudited statement of changes in equity and unaudited statement of cash flows for the nbn Group, comprising nbn, nbn tasmania ltd and nbn co spectrum pty ltd. While every effort is made to provide accurate and complete information in this presentation, no representation or warranty is made as to the accuracy or completeness or reliability of that information.

All amounts are in Australian Dollars unless otherwise stated.

This presentation may contain forward looking statements that are based on **nbn**'s best considered professional assessment of present economic and operating conditions, present Australian Government policy and a number of assumptions regarding future events and actions which, at the date of this presentation, are expected to take place. Such forward looking statements are not guarantees of future performance and involve known and unknown risks, uncertainties, assumptions and other important factors, many of which are beyond **nbn**'s control.

While such forward looking statements are based on **nbn**'s best considered professional assessment, **nbn**'s officers do not give any assurance to any third party that the results, performance or achievements expressed or implied by such forward looking statements will actually occur and such statements should not be relied on or considered to be a representation of what will happen by any third party.

Other than as required by **nbn**'s reporting obligations to the Commonwealth, **nbn** and its officers have no obligation to update these forward looking statements based on circumstances, developments or events occurring after the date of this presentation.



This document is provided for information purposes only. The contents, including any views expressed by nbn are indicative only and subject to change. This document is subject to the information classification set out on each page. If no information classification has been included, this document must be treated as 'nbn-Confidential: Commercial' and must not be disclosed other than with the consent of nbn co. The recipient (including third parties) must make and rely on their own inquiries as to the currency, accuracy and completeness of the information contained herein and must not use this document other than with the consent of nbn co.

© 2017 nbn co ltd. 'nbn', 'bring it on', 'Sky Muster', 'gen nbn' and the Aurora device are trade marks of nbn co ltd | ABN 86136533741